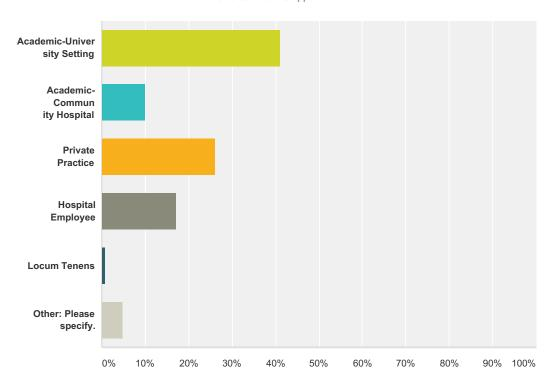
Q1 What type of practice are you in?

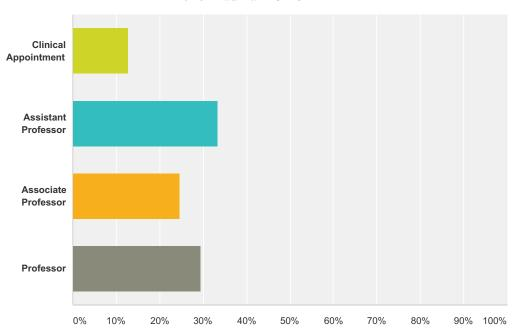
Answered: 250 Skipped: 1



Answer Choices	Responses	
Academic-University Setting	41.20%	103
Academic-Community Hospital	10.00%	25
Private Practice	26.00%	65
Hospital Employee	17.20%	43
Locum Tenens	0.80%	2
Other: Please specify.	4.80%	12
Total		250

Q2 What is your rank?

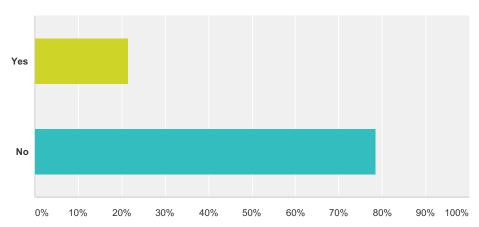
Answered: 126 Skipped: 125



Answer Choices	Responses	
Clinical Appointment	12.70%	16
Assistant Professor	33.33%	42
Associate Professor	24.60%	31
Professor	29.37%	37
Total		126

Q3 Are you tenured?

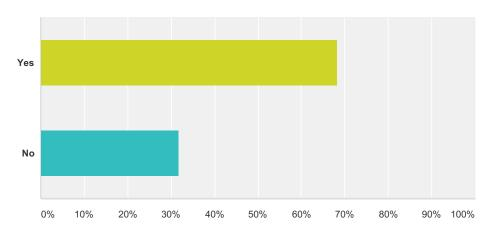
Answered: 126 Skipped: 125



Answer Choices	Responses
Yes	21.43% 27
No	78.57% 99
Total	126

Q4 Are you a partner?

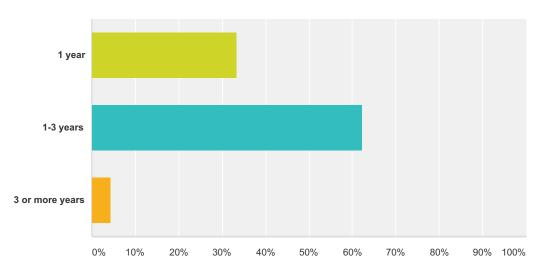
Answered: 66 Skipped: 185



Answer Choices	Responses	
Yes	68.18%	45
No	31.82%	21
Total		66

Q5 What is the duration of time to becoming a partner?

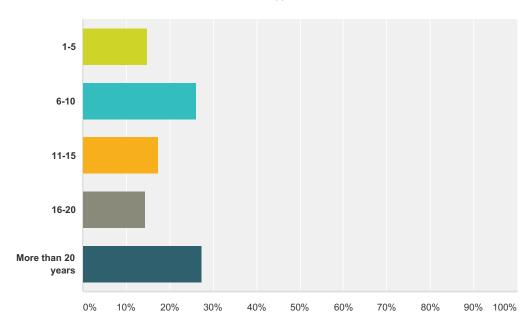
Answered: 45 Skipped: 206



Answer Choices	Responses	
1 year	33.33% 15	5
1-3 years	62.22% 28	3
3 or more years	4.44%	2
Total	45	5

Q6 How many years have you been in practice?

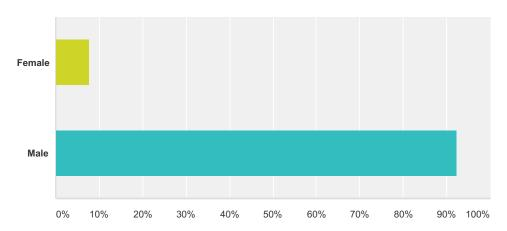
Answered: 237 Skipped: 14



Answer Choices	Responses	
1-5	14.77%	35
6-10	26.16%	62
11-15	17.30%	41
16-20	14.35%	34
More than 20 years	27.43%	65
Total		237

Q7 Please indicate your gender.

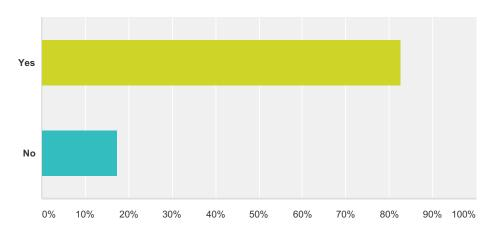
Answered: 235 Skipped: 16



Answer Choices	Responses	
Female	7.66%	18
Male	92.34%	217
Total		235

Q8 Did you complete a trauma fellowship?

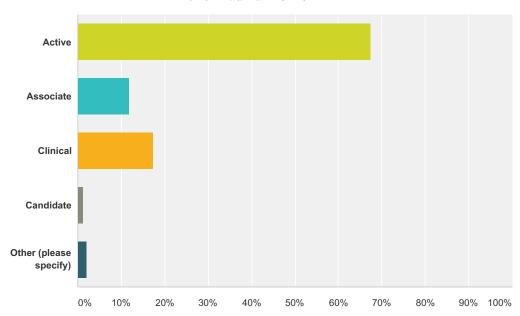
Answered: 237 Skipped: 14



Answer Choices	Responses	
Yes	82.70%	196
No	17.30%	41
Total		237

Q9 What is your membership category in the OTA?

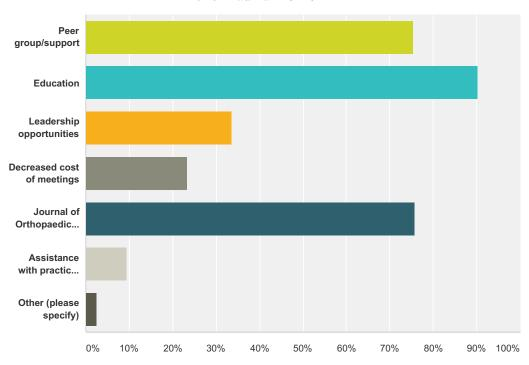
Answered: 237 Skipped: 14



Answer Choices	Responses	
Active	67.51%	160
Associate	11.81%	28
Clinical	17.30%	41
Candidate	1.27%	3
Other (please specify)	2.11%	5
Total		237

Q10 What do you feel the benefits of OTA membership are? (check all that apply)

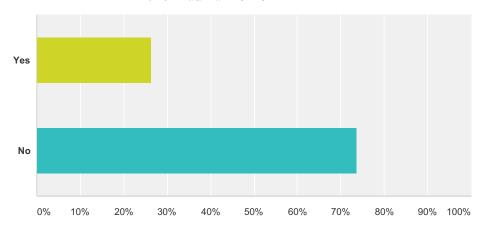
Answered: 235 Skipped: 16



swer Choices	Responses	
Peer group/support	75.32%	177
Education	90.21%	212
Leadership opportunities	33.62%	79
Decreased cost of meetings	23.40%	55
Journal of Orthopaedic Trauma subscription	75.74%	178
Assistance with practice management	9.36%	22
Other (please specify)	2.55%	6
al Respondents: 235		

Q11 Have you changed jobs in the past 5 years?

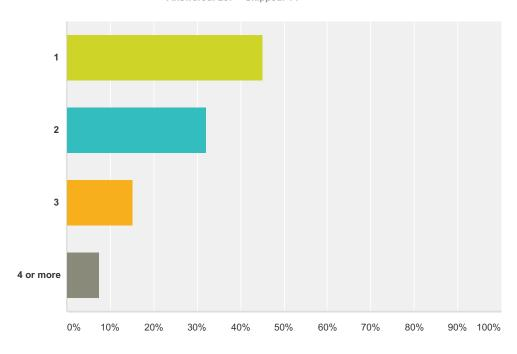
Answered: 235 Skipped: 16



Answer Choices	Responses	
Yes	26.38%	62
No	73.62%	173
Total		235

Q12 How many jobs have you had in your career?

Answered: 237 Skipped: 14

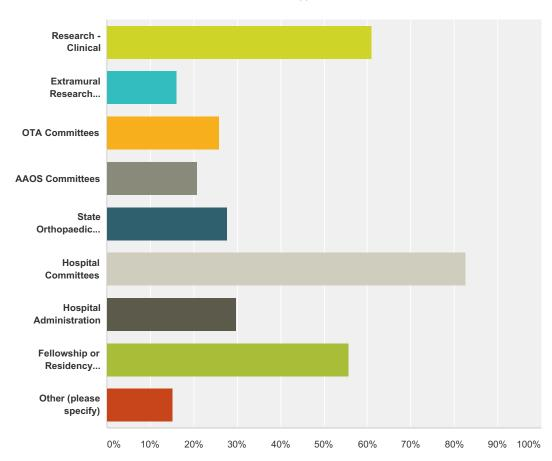


Answer Choices	Responses	
1	45.15%	107
2	32.07%	76
3	15.19%	36
4 or more	7.59%	18

Total 237

Q13 What extra-curricular activities are you involved in? (check all that apply)

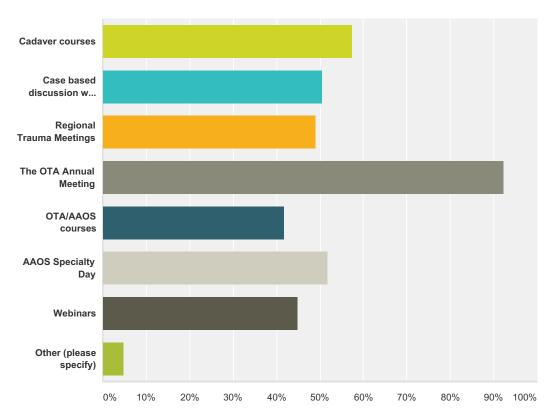
Answered: 231 Skipped: 20



Answer Choices	Responses	
Research - Clinical	61.04%	141
Extramural Research Funding	16.02%	37
OTA Committees	25.97%	60
AAOS Committees	20.78%	48
State Orthopaedic Society	27.71%	64
Hospital Committees	82.68%	191
Hospital Administration	29.87%	69
Fellowship or Residency Program	55.84%	129
Other (please specify)	15.15%	35
Total Respondents: 231		

Q14 Please check all that you have attended in the past 3 years:

Answered: 232 Skipped: 19

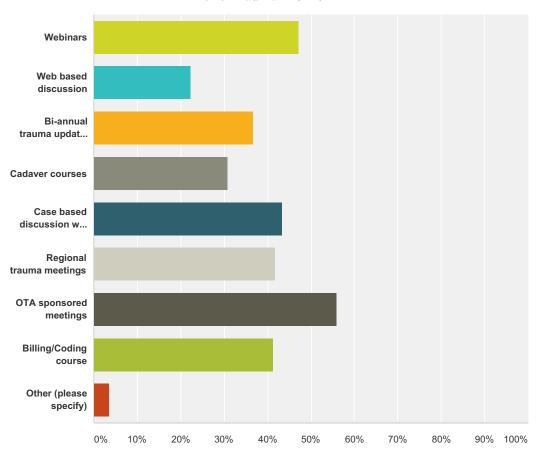


Answer Choices	Responses	
Cadaver courses	57.33%	133
Case based discussion with the experts	50.43%	117
Regional Trauma Meetings	49.14%	114
The OTA Annual Meeting	92.24%	214
OTA/AAOS courses	41.81%	97
AAOS Specialty Day	51.72%	120
Webinars	44.83%	104
Other (please specify)	4.74%	11
Total Respondents: 232		

Q15 What type of education would you like to see to meet your needs?

Answered: 223 Skipped: 28

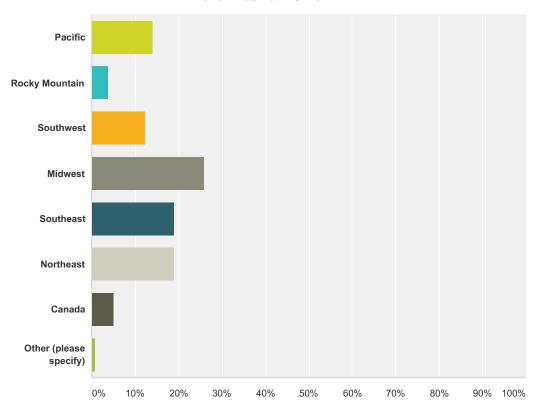
2016 Trauma Profile



Answer Choices	Responses	
Webinars	47.09%	105
Web based discussion	22.42%	50
Bi-annual trauma update on the internet	36.77%	82
Cadaver courses	30.94%	69
Case based discussion with the experts	43.50%	97
Regional trauma meetings	41.70%	93
OTA sponsored meetings	56.05%	125
Billing/Coding course	41.26%	92
Other (please specify)	3.59%	8
Total Respondents: 223		

Q16 Which part of the country are you located?

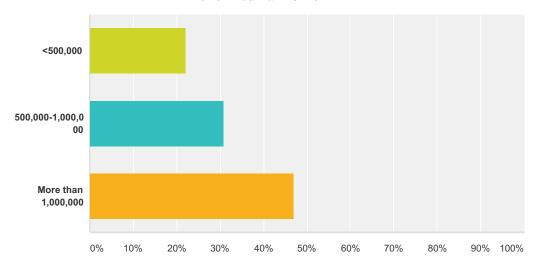
Answered: 236 Skipped: 15



Answer Choices	Responses	
Pacific	13.98%	33
Rocky Mountain	3.81%	9
Southwest	12.29%	29
Midwest	25.85%	61
Southeast	19.07%	45
Northeast	19.07%	45
Canada	5.08%	12
Other (please specify)	0.85%	2
Total		236

Q17 What is the population base your trauma center covers?

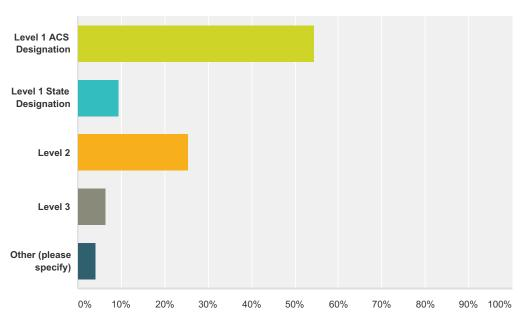
Answered: 236 Skipped: 15



Answer Choices	Responses	
<500,000	22.03%	52
500,000-1,000,000	30.93%	73
More than 1,000,000	47.03%	111
Total		236

Q18 Trauma designation level of your hospital:



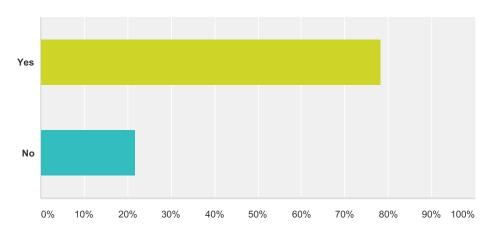


Answer Choices	Responses	
Level 1 ACS Designation	54.47%	128
Level 1 State Designation	9.36%	22

Level 2	25.53%	60
Level 3	6.38%	15
Other (please specify)	4.26%	10
Total		235

Q19 Do you have a dedicated orthopaedic trauma OR available to you to do cases?

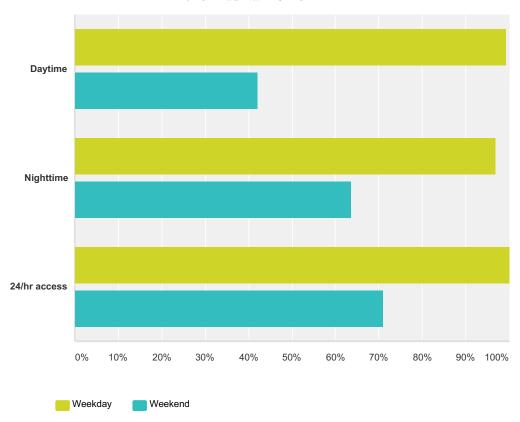
Answered: 235 Skipped: 16



Answer Choices	Responses	
Yes	78.30%	184
No	21.70%	51
Total		235

Q20 Your orthopaedic trauma OR is available to you:

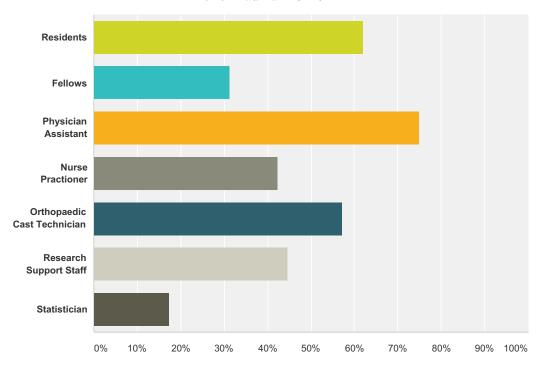
Answered: 184 Skipped: 67



	Weekday	Weekend	Total Respondents
Daytime	99.34%	42.11%	
	151	64	152
Nighttime	96.97%	63.64%	
	32	21	33
24/hr access	100.00%	70.97%	
	62	44	62

Q21 Please indicate the support staff you have for your practice. (check all that apply)

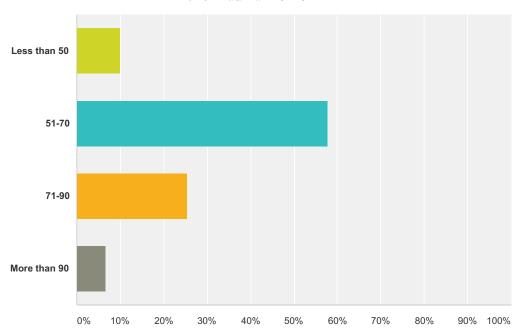
Answered: 224 Skipped: 27



Answer Choices	Responses	
Residents	62.05%	139
Fellows	31.25%	70
Physician Assistant	75.00%	168
Nurse Practioner	42.41%	95
Orthopaedic Cast Technician	57.14%	128
Research Support Staff	44.64%	100
Statistician	17.41%	39
Total Respondents: 224		

Q22 How many hours a week do you work (on average)?

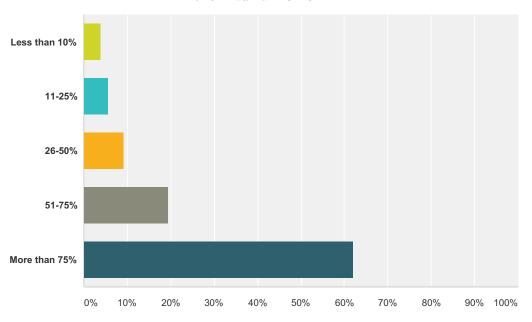
Answered: 228 Skipped: 23



Answer Choices	Responses	
Less than 50	10.09%	23
51-70	57.89%	132
71-90	25.44%	58
More than 90	6.58%	15
Total		228

Q23 What percentage of your practice is devoted to trauma (emergency and elective)?

Answered: 231 Skipped: 20



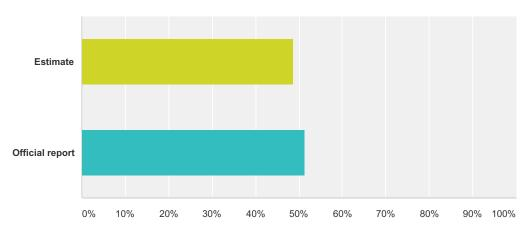
Answer Choices	Responses	
Less than 10%	3.90%	9
11-25%	5.63%	13
26-50%	9.09%	21
51-75%	19.48%	45
More than 75%	61.90%	143
Total		231

Q24 What is your annual work RVU's?

Answered: 186 Skipped: 65

Q25 Are your RVU's noted above an estimate or obtained from an official report?





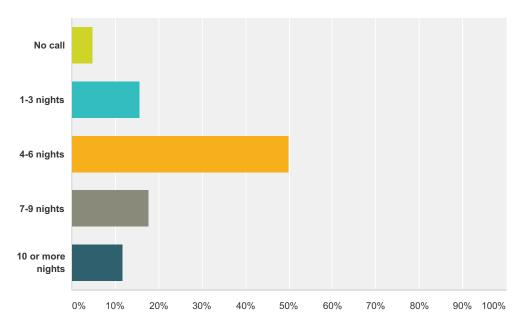
Answer Choices	Responses
Estimate	48.57% 85
Official report	51.43% 90
Total	175

Q26 Please provide a percentage estimate of your annual wRVU's which are trauma:

Answered: 179 Skipped: 72

Q27 How many nights of call do you take a month on average?

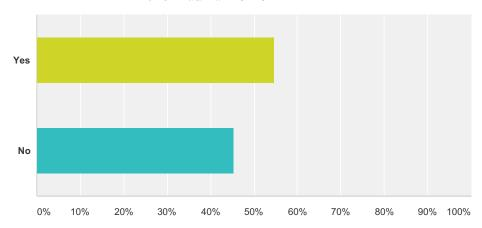
Answered: 230 Skipped: 21



Answer Choices	Responses	
No call	4.78%	11
1-3 nights	15.65%	36
4-6 nights	50.00%	115
7-9 nights	17.83%	41
10 or more nights	11.74%	27
Total		230

Q28 Are you compensated for your call?

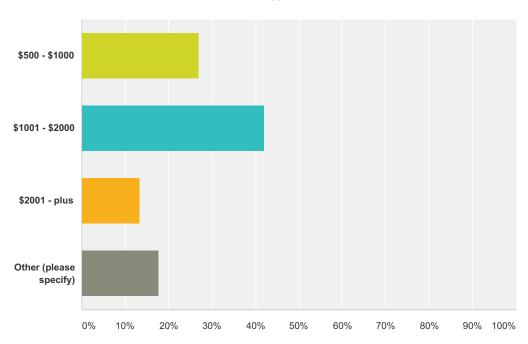
Answered: 219 Skipped: 32



Answer Choices	Responses	
Yes	54.79%	120
No	45.21%	99
Total		219

Q29 What is your day rate?

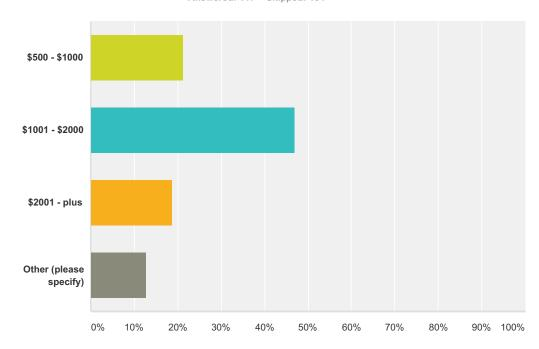
Answered: 119 Skipped: 132



Answer Choices	Responses	
\$500 - \$1000	26.89%	32
\$1001 - \$2000	42.02%	50
\$2001 - plus	13.45%	16
Other (please specify)	17.65%	21
Total		119

Q30 What is your weekend rate?

Answered: 117 Skipped: 134



Answer Choices	Responses
\$500 - \$1000	21.37% 25
\$1001 - \$2000	47.01% 55
\$2001 - plus	18.80%
Other (please specify)	12.82%
Total	117

Q31 What is your case rate?

Answered: 70 Skipped: 181

Q32 Other:

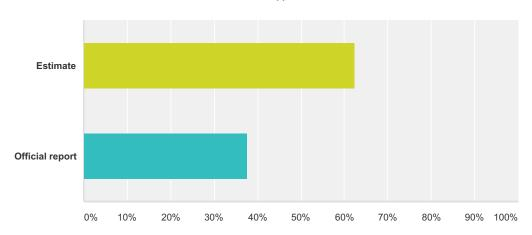
Answered: 10 Skipped: 241

Q33 How many cases do you do annually? (each anesthesia= one case-realizing it might be multiple procedures)

Answered: 210 Skipped: 41

Q34 Is your case number noted above an estimate or obtained from an official report?

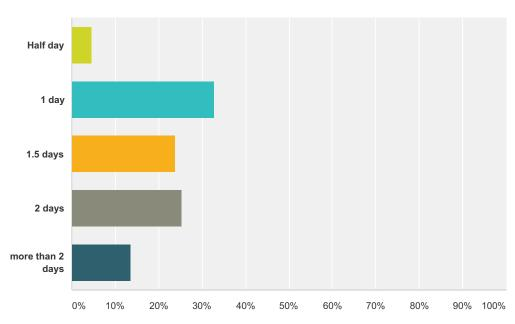
Answered: 208 Skipped: 43



Answer Choices	Responses	
Estimate	62.50%	130
Official report	37.50%	78
Total		208

Q35 How many days of clinic do you have in a week?

Answered: 214 Skipped: 37



Answer Choices	Responses	
Half day	4.67%	10
1 day	32.71%	70
1.5 days	23.83%	51

2 days	25.23%	54
more than 2 days	13.55%	29
Total		214

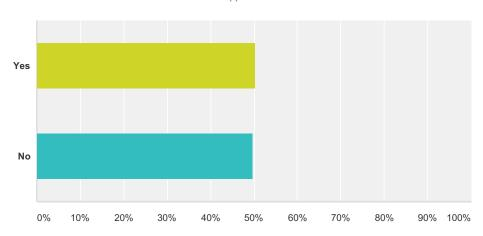
Q36 Payor mix based on gross charges: (MUST BE OFFICIAL NUMBERS OR PLEASE LEAVE BLANK)

Answered: 59 Skipped: 192

Answer Choices	Responses	
% Medicare	93.22%	55
% Medicaid	84.75%	50
% Commercial	86.44%	51
% Self-pay	81.36%	48
% Work Comp	83.05%	49
% HMO/PPO	55.93%	33
% Other, please describe	25.42%	15

Q37 Is support given for indigent care service?

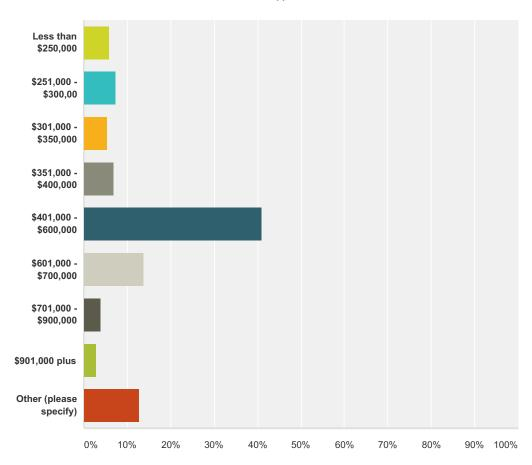
Answered: 211 Skipped: 40



Answer Choices	Responses	
Yes	50.24%	106
No	49.76%	105
Total		211

Q38 What is your annual guaranteed base compensation salary?

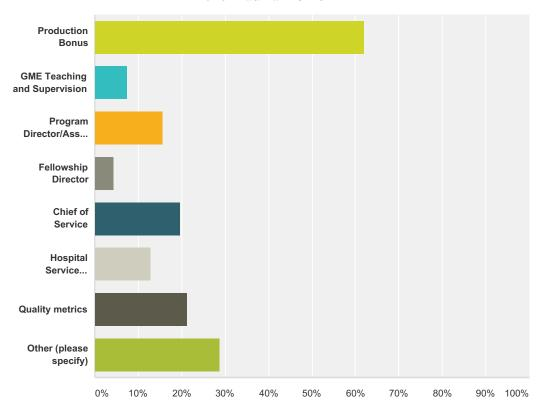
Answered: 203 Skipped: 48



Answer Choices	Responses	
Less than \$250,000	5.91%	12
\$251,000 - \$300,00	7.39%	15
\$301,000 - \$350,000	5.42%	11
\$351,000 - \$400,000	6.90%	14
\$401,000 - \$600,000	40.89%	83
\$601,000 - \$700,000	13.79%	28
\$701,000 - \$900,000	3.94%	8
\$901,000 plus	2.96%	6
Other (please specify)	12.81%	26
Total		203

Q39 What other means of income besides base salary?

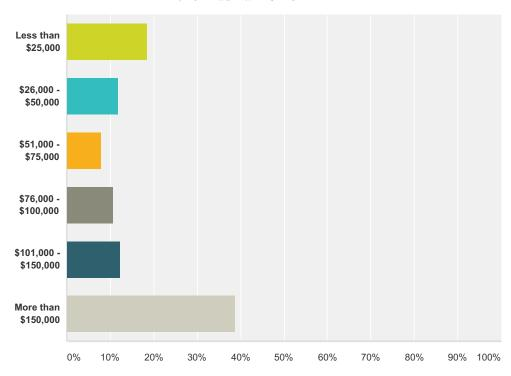
Answered: 184 Skipped: 67



61.96% 7.61%	11
7.61%	1
	1
15.76%	2
4.35%	
19.57%	;
13.04%	
21.20%	;
28.80%	

Q40 What is the total additional compensation above base salary?

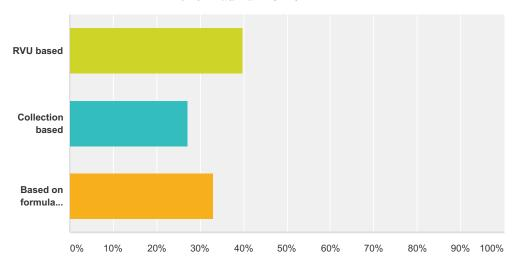
Answered: 178 Skipped: 73



Answer Choices	Responses	
Less than \$25,000	18.54%	33
\$26,000 - \$50,000	11.80%	21
\$51,000 - \$75,000	7.87%	14
\$76,000 - \$100,000	10.67%	19
\$101,000 - \$150,000	12.36%	22
More than \$150,000	38.76%	69
otal		178

Q41 Please provide details on bonus calculation.

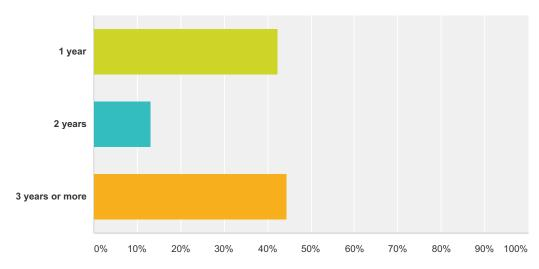
Answered: 158 Skipped: 93



Answer Choices	Responses
RVU based	39.87% 63
Collection based	27.22% 43
Based on formula integrating many factors	32.91% 52
Total	158

Q42 What is the duration of your contract?





Answer Choices	Responses	
1 year	42.31%	77
2 years	13.19%	24
3 years or more	44.51%	81
Total		182

Q43 Additional comments regarding this

trauma profile survey are encouraged:

Answered: 33 Skipped: 218